

InterCommunity Health Network

CAHPS® 5.0

Child Medicaid with Chronic Condition Summary Report

June 2018



3975 Research Park Drive Ann Arbor, MI 48108

InterCommunity Health Network

CAHPS® 5.0 Child Medicaid with Chronic Condition Summary Report

June 2018

Introduction. Results from fielding the CAHPS® 5.0 Survey for InterCommunity Health Network (IHN) provide a comprehensive tool for assessing consumers' experiences with the Coordinated Care Organization (CCO). This report is designed to allow the CCO to look at summaries of members' experiences, using two types of presentation. First, this executive summary presents a brief description of the survey methodology, a graphic presentation of key results for rating questions and composites, and a sample disposition. Second, member responses are presented by question, including information about the response options used for scoring achievements. Appendices at the end of the report include a copy of the questionnaire and member responses to custom questions.

Assessing consumers' experience in this report is accomplished with the use of achievement scores and composite scores. Member responses to survey questions are summarized as achievement scores. Responses indicating a positive experience are labeled as achievements, and an achievement score is computed equal to the proportion of responses qualifying as achievements. The lower the achievement score, the greater the need for the CCO to improve. Composite scores are built from achievements for groups of survey items that make up broad domains of members' experience: Getting Needed Care, Getting Care Quickly, How Well Doctors Communicate, Customer Service, Shared Decision Making, Access to Specialized Services, Family-Centered Care: Personal Doctor Who Knows Child, and Coordination of Care.

Results. This report summarizes the findings of the child Medicaid with chronic conditions 5.0 CAHPS survey conducted for IHN. The survey instrument was comprised of the standard child Medicaid questions, with the addition of the Children with Chronic Conditions (CCC) measurement set and custom questions. Attempts were made to survey 450 member households from a population likely to have a child with a chronic condition. Member households were contacted by mail and telephone during the period January 9, 2018 through April 9, 2018, using a mixed-mode procedure. The survey procedure and standard questionnaire were developed jointly by the Agency for Healthcare Research and Quality and the National Committee for Quality Assurance (NCQA).

The survey drew as potential respondents the parents or caretakers of children under the age of 18 who were continuously enrolled in IHN for at least 6 months as of November 30, 2017, with no more than one enrollment gap of 45 days or less. From this sample frame, a random sample of 450 was drawn of children likely to have a chronic condition, based on claims or care encounters that met specific diagnostic or service criteria. The survey was offered in English and Spanish.

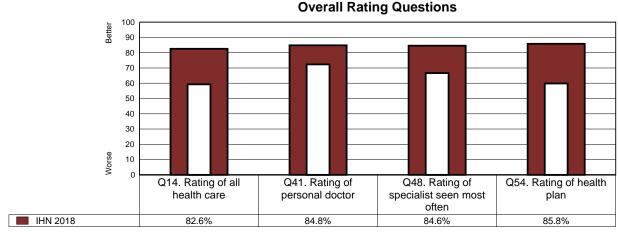
Questionnaires were considered complete if respondents did not answer "No" to Q1 and provided valid responses to at least three out of five key questions throughout the questionnaire, as per NCQA's completeness requirements. The questions required for completeness are Q3, Q30, Q45, Q49, and Q54. Complete interviews were obtained from 129 IHN members, and the response rate was 28.9%.

Copyright Notice: DataStat has created the format and organization of this report and retains that as its sole property, holds the copyright on that portion of the report and conveys no interest in that portion of the report. Users of this report expressly agree not to copy or otherwise disseminate the format or organization which are DataStat's sole property without DataStat's written permission.

CAHPS® is a registered trademark of the Agency for Healthcare Research and Quality (AHRQ).

SUMMARY OF OVERALL RATING QUESTIONS

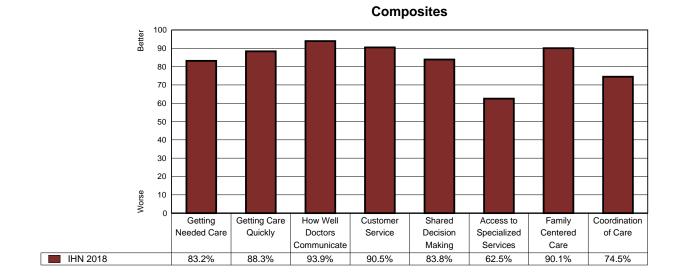
Four rating questions assess overall consumer satisfaction with health care, personal doctor, specialist seen most often, and health plan. Response options for overall rating questions range from 0 (worst) to 10 (best). In the table below, ratings of "8," "9," or "10" are considered achievements, and the achievement score is presented as the proportion of members whose response was an achievement. Alternate achievement scores are presented as hollow bars, showing only the response options "9" and "10" as achievements.



Note: Hollow portion of bar represents proportions giving a response of 9 or 10.

SUMMARY OF COMPOSITES

A composite score is calculated for each of eight domains of member experience: Getting Needed Care, Getting Care Quickly, How Well Doctors Communicate, Customer Service, Shared Decision Making, Access to Specialized Services, Family-Centered Care: Personal Doctor Who Knows Child, and Coordination of Care. The composite scores provide a summary assessment of how the CCO performed across the domain. In the table below, proportions of positive responses are reported as achievement scores. A response of "Yes" is considered an achievement for the Shared Decision Making, Family-Centered Care: Personal Doctor Who Knows Child, and Coordination of Care composites. For all other composites, responses of "Usually" or "Always" are considered achievements.



Sample Disposition

	IHN 2018
First mailing - sent	450
*First mailing - usable survey returned	63
Second mailing - sent	372
*Second mailing - usable survey returned	19
*Phone - usable surveys	47
Total - usable surveys	129
†Ineligible: According to population criteria‡	3
†Ineligible: Language barrier	0
†Ineligible: Deceased	0
Bad address and bad phone number	16
Refusal	25
Incomplete survey - mail or phone	19
Nonresponse - Unavailable by mail AND phone	258
Adjusted Response Rate	28.9%

*Included in response rate numerator

†Excluded from adjusted response rate denominator

‡Population criteria: The designated respondent must be enrolled in the health plan and meet the age requirements of the survey methodology.

Note: Adjusted Response Rate = Total Usable Surveys / Total Eligible Cases

Q1. Our records show that your child is now in the Oregon Health Plan. Is that right?

	Г	IHN 2018	
		Ν	%
Yes		128	100.0%
No		0	0.0%
Total		128	100.0%
Not Answered		1	

Your Child's Health Care in the Last 6 Months

Q3. In the last 6 months, did your child have an illness, injury, or condition that needed care right away in a clinic, emergency room, or doctor's office?

	IH	IHN 2018	
	N	%	
Yes	48	37.2%	
No	81	62.8%	
Total	129	100.0%	
Not Answered	0		

Q4. In the last 6 months, when your child needed care right away, how often did your child get care as soon as he or she needed?

	IHN 2018	
	Ν	%
Never	0	0.0%
Sometimes	3	6.5%
O Usually	11	23.9%
Always	32	69.6%
Total	46	100.0%
Not Answered	2	
Reporting Category	Getting Care Quickly	
Achievement Score	93.5%	

Q5. In the last 6 months, did you make any appointments for a check-up or routine care for your child at a doctor's office or clinic?

		IHN 2018	
	Ν	%	
Yes	8	5 67.5%	
No	4	1 32.5%	
Total	12	6 100.0%	
Not Answered		3	

Your Child's Health Care in the Last 6 Months (continued)

Q6. In the last 6 months, when you made an appointment for a check-up or routine care for your child at a doctor's office or clinic, how often did you get an appointment as soon as your child needed?

		IHN 2018	
	Ν		%
• Never		0	0.0%
Sometimes		13	16.3%
● Usually		26	32.5%
Always		41	51.3%
Total		80	100.0%
Not Answered		5	
 Reporting Category	Ge	Getting Care Quickly	
Achievement Score		83.8%	

Q7. In the last 6 months, not counting the times your child went to an emergency room, how many times did he or she go to a doctor's office or clinic to get health care?

	IHN 2018	
	N	%
None	34	27.6%
1 time	34	27.6%
2	23	18.7%
3	11	8.9%
4	8	6.5%
5 to 9	6	4.9%
10 or more times	7	5.7%
Total	123	100.0%
Not Answered	6	

Q8. In the last 6 months, did you and your child's doctor or other health provider talk about specific things you could do to prevent illness in your child?

]	IHN 2018	
		Ν	%
• Yes		60	69.8%
● No		26	30.2%
Total		86	100.0%
Not Answered		3	
Reporting Category		Single Items	
Achievement Score		69.8%	

Your Child's Health Care in the Last 6 Months (continued)

Q9. In the last 6 months, how often did you have your questions answered by your child's doctor or other health providers?

		IHN 2018	
	N	%	
Never		1 1.2%	
Sometimes		7 8.1%	
	2	1 24.4%	
Always	5	7 66.3%	
Total	8	6 100.0%	
Not Answered		3	
Reporting Category	S	Single Items	
Achievement Score		90.7%	

Q10. In the last 6 months, did you and your child's doctor or other health provider talk about starting or stopping a prescription medicine for your child?

	□ □ 	IN 2018
	N	%
Yes	33	38.4%
No	53	61.6%
Total	86	100.0%
Not Answered	3	

Q11. Did you and a doctor or other health provider talk about the reasons you might want your child to take a medicine?

		IHN 2018	
	N		%
● Yes		33	100.0%
● No		0	0.0%
Total		33	100.0%
Not Answered		0	
Reporting Category	Share	Shared Decision Making	
Achievement Score		100.0%	

O Response scored as: Achievement Room for improvement

Your Child's Health Care in the Last 6 Months (continued)

Q12. Did you and a doctor or other health provider talk about the reasons you might not want your child to take a medicine?

	I II-	IHN 2018	
	N	%	
• Yes	26	78.8%	
● No	7	21.2%	
Total	33	100.0%	
Not Answered	0		
Reporting Category	Shared [Shared Decision Making	
Achievement Score		78.8%	

Q13. When you talked about your child starting or stopping a prescription medicine, did a doctor or other health provider ask you what you thought was best for your child?

	IHN 2018	
	Ν	%
Yes	24	72.7%
● No	9	27.3%
Total	33	100.0%
Not Answered	0	
Reporting Category	Shared Decision Making	
Achievement Score	72.7%	

Q14. Using any number from 0 to 10, where 0 is the worst health care possible and 10 is the best health care possible, what number would you use to rate all your child's health care in the last 6 months?

	IHN 2	018
	N	%
Worst health care possible	0	0.0%
1	0	0.0%
2	0	0.0%
3	0	0.0%
4	0	0.0%
5	4	4.7%
6	3	3.5%
7	8	9.3%
8	20	23.3%
9	18	20.9%
Best health care possible	33	38.4%
Total	86	100.0%
Not Answered	3	
Reporting Category	Ratir	ngs
Rating (8, 9 and 10)	82.6	3%

Your Child's Health Care in the Last 6 Months (continued)

Q15. In the last 6 months, how often was it easy to get the care, tests, or treatment your child needed?

	Г	IHN 2018	
		N	%
Never		3	3.5%
Sometimes		13	15.1%
O Usually		24	27.9%
Always		46	53.5%
Total		86	100.0%
Not Answered		3	
Reporting Category		Getting Needed Care	
Achievement Score		81.4%	

Q16. Is your child now enrolled in any kind of school or daycare?

	IHN 2018	
	N	%
Yes	90	70.3%
No	38	29.7%
Total	128	100.0%
Not Answered	1	

Q17. In the last 6 months, did you need your child's doctor or other health provider to contact a school or daycare center about your child's health or health care?

	IH IH	N 2018
	Ν	%
Yes	10	11.8%
No	75	88.2%
Total	85	100.0%
Not Answered	5	

Q18. In the last 6 months, did you get the help you needed from your child's doctor or other health provider in contacting your child's school or daycare?

	Ì	IHN 2018	
		N	%
• Yes		10	100.0%
● No		0	0.0%
Total		10	100.0%
Not Answered		0	
Reporting Category		Coordination of Care	
Achievement Score		100.0%	

Specialized Services

Q19. Special medical equipment or devices include a walker, wheelchair, nebulizer, feeding tubes, or oxygen equipment. In the last 6 months, did you get or try to get any special medical equipment or devices for your child?

	IHN 201	8
	N	%
Yes	5	3.9%
No	124	96.1%
Total	129	100.0%
Not Answered	0	

Q20. In the last 6 months, how often was it easy to get special medical equipment or devices for your child?

		IHN 2	018
		N	%
Never		1	20.0%
Sometimes		2	40.0%
● Usually		1	20.0%
Always		1	20.0%
Total		5	100.0%
Not Answered		0	
Reporting Category	A	Access to Specia	alized Services
Achievement Score		40.0	1%

Q21. Did anyone from your child's health plan, doctor's office, or clinic help you get special medical equipment or devices for your child?

		Г	IHN 2018	
			N	%
• Yes			4	80.0%
No			1	20.0%
Tota	1		5	100.0%
Not A	Answered		0	
Rep	orting Category		Single Items	
Achi	evement Score		80.0%	

Q22. In the last 6 months, did you get or try to get special therapy such as physical, occupational, or speech therapy for your child?

		IHN 2018	
	N		%
Yes		26	20.3%
No		102	79.7%
Total		128	100.0%
Not Answered		1	

Specialized Services (continued)

Q23. In the last 6 months, how often was it easy to get this therapy for your child?

	Г	IHN 2018	
		N	%
• Never		1	4.0%
Sometimes		3	12.0%
● Usually		5	20.0%
Always		16	64.0%
Total		25	100.0%
Not Answered		1	
Reporting Category	Ac	Access to Specialized Services	
Achievement Score		84.0%	

Q24. Did anyone from your child's health plan, doctor's office, or clinic help you get this therapy for your child?

	IHN 2018	
	N	%
Yes	18	72.0%
● No	7	28.0%
Total	25	100.0%
Not Answered	1	
Reporting Category	Single Items	
Achievement Score	72.0%	

Q25. In the last 6 months, did you get or try to get treatment or counseling for your child for an emotional, developmental, or behavioral problem?

	Г	IHN 2018	
		N	%
Yes		33	25.8%
No		95	74.2%
Total		128	100.0%
Not Answered		1	

O Response scored as: Achievement Room for improvement

Specialized Services (continued)

Q26. In the last 6 months, how often was it easy to get this treatment or counseling for your child?

	IHN 20	018
	N	%
Never	9	28.1%
Sometimes	7	21.9%
● Usually	5	15.6%
Always	11	34.4%
Total	32	100.0%
Not Answered	1	
Reporting Category	Access to Specialized Services	
Achievement Score	50.0%	

Q27. Did anyone from your child's health plan, doctor's office, or clinic help you get this treatment or counseling for your child?

	IHN	IHN 2018	
	N	%	
• Yes	20	62.5%	
● No	12	37.5%	
Total	32	100.0%	
Not Answered	1		
Reporting Category	Sing	Single Items	
Achievement Score	62	62.5%	

Q28. In the last 6 months, did your child get care from more than one kind of health care provider or use more than one kind of health care service?

	IHN 2018	
	N	%
Yes	44	34.4%
No	84	65.6%
Total	128	100.0%
Not Answered	1	

Q29. In the last 6 months, did anyone from your child's health plan, doctor's office, or clinic help coordinate your child's care among these different providers or services?

	Г	IHN 2018	
		N	%
Yes		30	69.8%
● No		13	30.2%
Total		43	100.0%
Not Answered		1	
Reporting Category		Coordination of Care	
Achievement Score		69.8%	

Your Child's Personal Doctor

Q30. A personal doctor is the one your child would see if he or she needs a checkup, has a health problem or gets sick or hurt. Does your child have a personal doctor?

	l II-	IHN 2018	
	N	%	
Yes	115	89.8%	
No	13	10.2%	
Total	128	100.0%	
Not Answered	1		

Q31. In the last 6 months, how many times did your child visit his or her personal doctor for care?

		HN 2018
	N	%
None	3	0 26.8%
1 time	4	0 35.7%
2	2	2 19.6%
3		9 8.0%
4		8 7.1%
5 to 9		2 1.8%
10 or more times		1 0.9%
Total	11	2 100.0%
Not Answered		3

Q32. In the last 6 months, how often did your child's personal doctor explain things about your child's health in a way that was easy to understand?

	IHN 2	018
	N	%
• Never	0	0.0%
Sometimes	4	4.9%
O Usually	10	12.2%
O Always	68	82.9%
Total	82	100.0%
Not Answered	0	
Reporting Category	Communication	
Achievement Score	95.1%	

O Response scored as: Achievement Room for improvement

Your Child's Personal Doctor (continued)

Q33. In the last 6 months, how often did your child's personal doctor listen carefully to you?

	Г	IHN 2018	
		N	%
Never		1	1.2%
Sometimes		5	6.1%
O Usually		16	19.5%
● Always		60	73.2%
Total		82	100.0%
Not Answered		0	
Reporting Category		Communication	
Achievement Score		92.7%	

Q34. In the last 6 months, how often did your child's personal doctor show respect for what you had to say?

	IHN 2018	
	N	%
Never	0	0.0%
Sometimes	2	2.4%
O Usually	9	11.0%
Always	71	86.6%
Total	82	100.0%
Not Answered	0	
Reporting Category	Communication	
Achievement Score	97.6%	

Q35. Is your child able to talk with doctors about his or her health care?

	IH	N 2018
	N	%
Yes	58	70.7%
No	24	29.3%
Total	82	100.0%
Not Answered	0	

Your Child's Personal Doctor (continued)

Q36. In the last 6 months, how often did your child's personal doctor explain things in a way that was easy for your child to understand?

	IHN 2	IHN 2018	
	N	%	
Never	2	3.5%	
● Sometimes	4	7.0%	
O Usually	10	17.5%	
Always	41	71.9%	
Total	57	100.0%	
Not Answered	1		
Reporting Category	Single Items		
Achievement Score	89.5%		

Q37. In the last 6 months, how often did your child's personal doctor spend enough time with your child?

	IHN 2018	
	N	%
Never	1	1.2%
Sometimes	7	8.5%
O Usually	18	22.0%
● Always	56	68.3%
Total	82	100.0%
Not Answered	0	
Reporting Category	Communication	
Achievement Score	90.2%	

Q38. In the last 6 months, did your child's personal doctor talk with you about how your child is feeling, growing, or behaving?

	IHN 2018	
	N	%
Yes	74	91.4%
No	7	8.6%
Total	81	100.0%
Not Answered	1	
Reporting Category	Family Centered Care	
Achievement Score	91.4%	

Q39. In the last 6 months, did your child get care from a doctor or other health provider besides his or her personal doctor?

	Ì	IHN 2018	
		N	%
Yes		44	53.7%
No		38	46.3%
Total		82	100.0%
Not Answered		0	

 \mathbf{C}

Your Child's Personal Doctor (continued)

Q40. In the last 6 months, how often did your child's personal doctor seem informed and up-to-date about the care your child got from these doctors or other health providers?

	IHN 2	IHN 2018	
	Ν	%	
Never	3	6.8%	
Sometimes	5	11.4%	
● Usually	13	29.5%	
Always	23	52.3%	
Total	44	100.0%	
Not Answered	0		
Reporting Category	Single	Single Items	
Achievement Score	81.8	8%	

Q41. Using any number from 0 to 10, where 0 is the worst personal doctor possible and 10 is the best personal doctor possible, what number would you use to rate your child's personal doctor?

	Г	IHN 2018	
		N	%
Worst personal doctor possible		0	0.0%
• 1		0	0.0%
02		0	0.0%
3		1	0.9%
• 4		1	0.9%
5		3	2.7%
6		2	1.8%
7		10	8.9%
8		14	12.5%
9		19	17.0%
Best personal doctor possible		62	55.4%
Total		112	100.0%
Not Answered		3	
Reporting Category		Ratings	
Rating (8, 9 and 10)		84.8	%

Q42. Does your child have any medical, behavioral, or other health conditions that have lasted for more than 3 months?

	IH	IHN 2018	
	N	%	
Yes	60	53.1%	
No	53	46.9%	
Total	113	100.0%	
Not Answered	2		

Your Child's Personal Doctor (continued)

Q43. Does your child's personal doctor understand how these medical, behavioral, or other health conditions affect your child's day-to-day life?

		IHN 2018	
	١	1	%
• Yes		54	90.0%
● No		6	10.0%
Total		60	100.0%
Not Answered		0	
 Reporting Category	Fai	Family Centered Care	
Achievement Score		90.0%	

Q44. Does your child's personal doctor understand how your child's medical, behavioral, or other health conditions affect your family's day-to-day life?

	IHN 2018	
	N	%
Ves	53	88.3%
● No	7	11.7%
Total	60	100.0%
Not Answered	0	
Reporting Category	Family Centered Care	
Achievement Score	88.3%	

Getting Health Care From Specialists

Q45. Specialists are doctors like surgeons, heart doctors, allergy doctors, skin doctors, and other doctors who specialize in one area of health care. In the last 6 months, did you make any appointments for your child to see a specialist?

	IHN 2018	
	Ν	%
Yes	41	31.8%
No	88	68.2%
Total	129	100.0%
Not Answered	0	

O Response scored as: Achievement Room for improvement

Getting Health Care From Specialists (continued)

Q46. In the last 6 months, how often did you get an appointment for your child to see a specialist as soon as you needed?

	I⊦	IHN 2018	
	N	%	
Never	1	2.4%	
● Sometimes	6	14.6%	
O Usually	12	29.3%	
Always	22	53.7%	
Total	41	100.0%	
Not Answered	0		
Reporting Category	Getting	Getting Needed Care	
Achievement Score		82.9%	

Q47. How many specialists has your child seen in the last 6 months?

		IHN 2018	
	N	%	
None		2 4.	1.9%
1 specialist		26 63.	3.4%
2		7 17.	7.1%
3		4 9.	9.8%
4		0 0.	0.0%
5 or more specialists		2 4.	1.9%
Total		41 100.	0.0%
Not Answered		0	

Q48. We want to know your rating of the specialist your child saw most often in the last 6 months. Using any number from 0 to 10, where 0 is the worst specialist possible and 10 is the best specialist possible, what number would you use to rate that specialist?

	I IHN 2	IHN 2018	
	N	%	
Worst specialist possible	0	0.0%	
• 1	0	0.0%	
2	0	0.0%	
3	1	2.6%	
4	0	0.0%	
5	1	2.6%	
6	1	2.6%	
<u>7</u>	3	7.7%	
08	7	17.9%	
9	10	25.6%	
Best specialist possible	16	41.0%	
Total	39	100.0%	
Not Answered	0		
Reporting Category	Ratin	igs	
Rating (8, 9 and 10)	84.6	%	

○ *Response scored as:* ● Achievement ● Room for improvement

Your Child's Health Plan

In the last 6 months, did you get information or help from customer service at your child's health plan? Q49.

	Г	IHN 2018	
		Ν	%
Yes		22	17.1%
No		107	82.9%
Total		129	100.0%
Not Answered		0	

Q50. In the last 6 months, how often did customer service at your child's health plan give you the information or help you needed?

	IHN 2018	
	Ν	%
Never	1	4.8%
Sometimes	3	14.3%
O Usually	6	28.6%
Always	11	52.4%
Total	21	100.0%
Not Answered	1	
Reporting Category	Customer Service	
Achievement Score	81.0%	

Q51. In the last 6 months, how often did customer service staff at your child's health plan treat you with courtesy and respect?

	IHN 2018	
	N	%
Never	0	0.0%
Sometimes	0	0.0%
● Usually	7	33.3%
Always	14	66.7%
Total	21	100.0%
Not Answered	1	
Reporting Category	Customer Service	
Achievement Score	100.0%	

Q52. In the last 6 months, did your child's health plan give you any forms to fill out?

	IHI	V 2018
	N	%
Yes	41	33.1%
No	83	66.9%
Total	124	100.0%
Not Answered	5	

Your Child's Health Plan (continued)

PQ53. In the last 6 months, how often were the forms from your child's health plan easy to fill out? [NOTE: Response of 'Always' padded with Q52 = 'No', based on NCQA scoring guidelines.]

	IHN 2	IHN 2018	
	N	%	
Never	1	0.8%	
Sometimes	9	7.3%	
O Usually	11	8.9%	
Always	102	82.9%	
Total	123	100.0%	
Not Answered	1		
Reporting Category	Single Items		
Achievement Score	91.9%		

Q54. Using any number from 0 to 10, where 0 is the worst health plan possible and 10 is the best health plan possible, what number would you use to rate your child's health plan?

	IHN 2018	
	N	%
Worst health plan possible	1	0.8%
D <u>1</u>	0	0.0%
2	0	0.0%
3	0	0.0%
4	1	0.8%
5	5	3.9%
6	4	3.1%
7	7	5.5%
28	33	26.0%
9	23	18.1%
Best health plan possible	53	41.7%
Total	127	100.0%
Not Answered	2	
Reporting Category	Ratings	
Rating (8, 9 and 10)	85.8	1%

Prescription Medicines

Q55. In the last 6 months, did you get or refill any prescription medicines for your child?

	IHN 2018	
	N	%
Yes	59	46.1%
No	69	53.9%
Total	128	100.0%
Not Answered	1	

Prescription Medicines (continued)

Q56. In the last 6 months, how often was it easy to get prescription medicines for your child through his or her health plan?

	IHN 2018	
	N	%
Never	0	0.0%
• Sometimes	1	1.7%
● Usually	13	22.4%
Always	44	75.9%
Total	58	100.0%
Not Answered	1	
Reporting Category	Single Items	
Achievement Score	98.3%	

Q57. Did anyone from your child's health plan, doctor's office, or clinic help you get your child's prescription medicines?

		IHN 2018	
	N		%
• Yes		38	65.5%
● No		20	34.5%
Total		58	100.0%
Not Answered		1	
Reporting Category		Single Items	
Achievement Score		65.5%	

About Your Child and You

Q58. In general, how would you rate your child's overall health?

		HN 2018	
	N	%	
Excellent	4	4 34.4%	
Very good	5	6 43.8%	
Good	24	4 18.8%	
Fair		3 2.3%	
Poor		1 0.8%	
Total	12	8 100.0%	
Not Answered		1	
Reporting Category	S	Single Items	
Achievement Score		78.1%	

About Your Child and You (continued)

Q59. In general, how would you rate your child's overall mental or emotional health?

	IHN 2018	
	Ν	%
Excellent	32	24.8%
• Very good	37	28.7%
Good	36	27.9%
• Fair	20	15.5%
Poor	4	3.1%
Total	129	100.0%
Not Answered	0	
Reporting Category	Single Items	
Achievement Score	53.5%	

Q60. Does your child currently need or use medicine prescribed by a doctor (other than vitamins)?

	IHN 2018	
	N	%
Yes	50	39.1%
No	78	60.9%
Total	128	100.0%
Not Answered	1	

Q61. Is this because of any medical, behavioral, or other health condition?

	IHN	2018
	N	%
Yes	42	85.7%
No	7	14.3%
Total	49	100.0%
Not Answered	1	

Q62. Is this a condition that has lasted or is expected to last for at least 12 months?

	IHN 2018	
	Ν	%
Yes	39	97.5%
No	1	2.5%
Total	40	100.0%
Not Answered	2	

About Your Child and You (continued)

Q63. Does your child need or use more medical care, more mental health services, or more educational services than is usual for most children of the same age?

	IHN 2018	
	Ν	%
Yes	48	37.8%
No	79	62.2%
Total	127	100.0%
Not Answered	2	

Q64. Is this because of any medical, behavioral, or other health condition?

	П	N 2018
	Ν	%
Yes	43	91.5%
No	4	8.5%
Total	47	100.0%
Not Answered	1	

Q65. Is this a condition that has lasted or is expected to last for at least 12 months?

]	IHN 2018	
		N	%
Yes		42	100.0%
No		0	0.0%
Total		42	100.0%
Not Answered		1	

Q66. Is your child limited or prevented in any way in his or her ability to do the things most children of the same age can do?

		IHN 2018	
	1	N	%
Yes		36	28.1%
No		92	71.9%
Total		128	100.0%
Not Answered		1	

Q67. Is this because of any medical, behavioral, or other health condition?

	ſ	IHN 2018	
		N	%
Yes		33	94.3%
No		2	5.7%
Total		35	100.0%
Not Answered		1	

About Your Child and You (continued)

Q68. Is this a condition that has lasted or is expected to last for at least 12 months?

	IHN 2018	
	Ν	%
Yes	32	100.0%
No	0	0.0%
Total	32	100.0%
Not Answered	1	

Q69. Does your child need or get special therapy such as physical, occupational, or speech therapy?

		IHN 2018	
	N		%
Yes		29	22.7%
No		99	77.3%
Total	1	28	100.0%
Not Answered		1	

Q70. Is this because of any medical, behavioral, or other health condition?

	Ì	IHN 2018	
		N	%
Yes		22	78.6%
No		6	21.4%
Total		28	100.0%
Not Answered		1	

Q71. Is this a condition that has lasted or is expected to last for at least 12 months?

	IHN 2018	
	N	%
Yes	21	100.0%
No	0	0.0%
Total	21	100.0%
Not Answered	1	

Q72. Does your child have any kind of emotional, developmental, or behavioral problem for which he or she needs or gets treatment or counseling?

	IHN 2	2018
	N	%
Yes	47	36.4%
No	82	63.6%
Total	129	100.0%
Not Answered	0	

About Your Child and You (continued)

Q73. Has this problem lasted or is it expected to last for at least 12 months?

	ſ	IHN 2018	
		N	%
Yes		43	97.7%
No		1	2.3%
Total		44	100.0%
Not Answered		3	

NQ74. What is your child's age?

	IHN 2	018
	N	%
Less than 1 year old	0	0.0%
1 to 2 years old	14	10.9%
3 to 4 years old	18	14.1%
5 to 7 years old	21	16.4%
8 to 10 years old	19	14.8%
11 to 13 years old	18	14.1%
14 to 18 years old	38	29.7%
Total	128	100.0%
Not Answered	1	

Q75. Is your child male or female?

	IHN 2018	
	N	%
Male	62	48.4%
Female	66	51.6%
Total	128	100.0%
Not Answered	1	

Q76. Is your child of Hispanic or Latino origin or descent?

	IHN	2018
	N	%
Yes, Hispanic or Latino	36	27.9%
No, Not Hispanic or Latino	93	72.1%
Total	129	100.0%
Not Answered	0	

About Your Child and You (continued)

Q77.1. What is your child's race? Response: White.

	IHN 2018	
	N	%
Yes	108	100.0%
Total	108	100.0%
Not Answered	21	

Q77.2. What is your child's race? Response: Black or African-American.

	IHN 2018	
	N	%
Yes	5	100.0%
Total	5	100.0%
Not Answered	124	

Q77.3. What is your child's race? Response: Asian.

	IHN 2018	
	N	%
Yes	3	100.0%
Total	3	100.0%
Not Answered	126	

Q77.4. What is your child's race? Response: Native Hawaiian or other Pacific Islander.

	IHN 2018	
	N	%
Yes	3	100.0%
Total	3	100.0%
Not Answered	126	

Q77.5. What is your child's race? Response: American Indian or Alaska Native.

	IF	IN 2018
	N	%
Yes	9	100.0%
Total	9	100.0%
Not Answered	120	

About Your Child and You (continued)

Q77.6. What is your child's race? Response: Other.

	IHN 2018	
	N	%
Yes	9	100.0%
Total	9	100.0%
Not Answered	120	

Q78. What is your age?

	IHN 2018	
	N	%
Under 18	8	6.3%
18 to 24	6	4.7%
25 to 34	28	21.9%
35 to 44	43	33.6%
45 to 54	29	22.7%
55 to 64	10	7.8%
65 to 74	2	1.6%
75 or older	2	1.6%
Total	128	100.0%
Not Answered	1	

Q79. Are you male or female?

	IHN 2018	
	Ν	%
Male	19	14.7%
Female	110	85.3%
Total	129	100.0%
Not Answered	0	

Q80. What is the highest grade or level of school that you have completed?

	IHN 2018	
	N	%
8th grade or less	11	8.5%
Some high school but did not graduate	9	7.0%
High school graduate or GED	41	31.8%
Some college or 2-year degree	48	37.2%
4-year college graduate	16	12.4%
More than 4-year college degree	4	3.1%
Total	129	100.0%
Not Answered	0	

About Your Child and You (continued)

Q81. How are you related to the child?

	IHN 2	018
	N	%
Mother or father	109	86.5%
Grandparent	14	11.1%
Aunt or uncle	0	0.0%
Older brother or sister	0	0.0%
Other relative	1	0.8%
Legal guardian	1	0.8%
Someone else	1	0.8%
Total	126	100.0%
Not Answered	3	

Q82. Did someone help you complete this survey? [NOTE: Asked in mail survey only.]

	Г	IHN 2018	
		N	%
Yes		1	1.2%
No		81	98.8%
Total		82	100.0%
Not Answered		47	

Q83.1. How did that person help you? Response: Read the questions to me.

		HN 2018
	N	%
Yes		1 100.0%
Yes Total		1 100.0%
Not Answered	()

Q83.2. How did that person help you? Response: Wrote down the answers I gave.

	IHN 2	018
	N	%
Yes	1	100.0%
Total	1	100.0%
Not Answered	0	

Q83.3. How did that person help you? Response: Answered the questions for me.

	IHN 2018	
	N	%
Yes	0	0.0%
Total	0	100.0%
Not Answered	1	

About Your Child and You (continued)

Q83.4. How did that person help you? Response: Translated the questions into my language.

	Г	IHN 2018	
		N	%
Yes		0	0.0%
Total		0	100.0%
Not Answered		1	

Q83.5. How did that person help you? Response: Helped in some other way.

	IHN 2018	
	N	%
Yes	0	0.0%
Total	0	100.0%
Not Answered	1	

Q31a. In the last 6 months, how often did you have a hard time speaking with or understanding your child's personal doctor because you spoke different languages?

	IHN 2018	
	N	%
● Never	76	92.7%
● Sometimes	3	3.7%
Usually	1	1.2%
Always	2	2.4%
Total	82	100.0%
Not Answered	0	
Reporting Category	Supplemer	tal Items
Achievement Score	96.3	%

Access to Dental Care

Q57a. A regular dentist is one your child would go to for check-ups and cleanings or when he or she has a cavity or tooth pain. Does your child have a regular dentist?

	IHN 2	2018
	N	%
Yes	98	76.0%
No	31	24.0%
Total	129	100.0%
Not Answered	0	

Q57b. In the last 6 months, did your child go to a dentist's office or clinic for care?

		IHN 2018
	N	%
Yes	8	62.0%
No	2	19 38.0%
Total	12	29 100.0%
Not Answered		0

Access to Dental Care (continued)

Q57c. In the last 6 months, how often did the dentists or dental staff explain what they were doing while treating your child?

	IHN 2	018
	N	%
Never	2	2.6%
● Sometimes	3	3.8%
● Usually	18	23.1%
Always	55	70.5%
Total	78	100.0%
Not Answered	2	
Reporting Category	Supplemer	ntal Items
Achievement Score	93.6	6%

Q57d. In the last 6 months, if your child needed to see a dentist right away because of a dental emergency, how often did he or she get to see a dentist as soon as you wanted?

	IHN 20	018	
	Ν	%	
Never	14	25.0%	
Sometimes	14	25.0%	
● Usually	13	23.2%	
Always	15	26.8%	
Did not have a dental emergency	69		
Total	56	100.0%	
Not Answered	4		
Reporting Category	Supplemental Items		
Achievement Score	50.0%		

Access to Dental Care (continued)

Q57e. Using any number from 0 to 10, where 0 is extremely difficult and 10 is extremely easy, what number would you use to rate how easy it was for you to find a dentist for your child?

	IHN 2	018
	N	%
Extremely difficult	5	4.2%
1	2	1.7%
2	2	1.7%
3	8	6.7%
4	1	0.8%
5	8	6.7%
6	7	5.8%
7	6	5.0%
8	18	15.0%
9	18	15.0%
Extremely easy	45	37.5%
Total	120	100.0%
Not Answered	9	
Reporting Category	Supplemer	ntal Items
Achievement Score	67.5	5%

Kindergarten Readiness

Q83a. Is your child between the ages of 3 and 5 years old?

	Г	IHN 2018		
		N	%	
Yes		24	18.8%	
No		104	81.3%	
Total		128	100.0%	
Not Answered		1		

Q83b. When he or she is paying attention, how often can this child follow instructions to complete a simple task?

	IHN 20	018
	N	%
All of the time	7	29.2%
Most of the time	14	58.3%
Some of the time	3	12.5%
None of the time	0	0.0%
Total	24	100.0%
Not Answered	0	

Kindergarten Readiness (continued)

Q83c. How often does this child play well with others?

	IHN 2	018
	N	%
All of the time	10	41.7%
Most of the time	11	45.8%
Some of the time	3	12.5%
None of the time	0	0.0%
Total	24	100.0%
Not Answered	0	

Q83d. How often can this child calm down when excited or all wound up?

		IN 2018
	N	%
All of the time	4	16.7%
Most of the time	11	45.8%
Some of the time	9	37.5%
None of the time	0	0.0%
Total	24	100.0%
Not Answered	0	

Q83e. How often does this child lose control of his or her temper when things do not go his or her way?

	IHN 2	018
	Ν	%
All of the time	4	16.7%
Most of the time	0	0.0%
Some of the time	18	75.0%
None of the time	2	8.3%
Total	24	100.0%
Not Answered	0	

Q83f. In the past 6 months, were you ever asked to keep your child home from any child care or preschool because of their behavior (things like hitting, kicking, biting, tantrums or disobeying)?

	IHN 2018		
	N	%	
This child did not attend childcare or preschool	6		
No	17	100.0%	
Yes - picked my child up early on one or more days	0	0.0%	
Yes - kept my child home for one full day or more	0	0.0%	
Yes - permanently was told my child could no longer attend	0	0.0%	
Total	17	100.0%	
Not Answered	1		

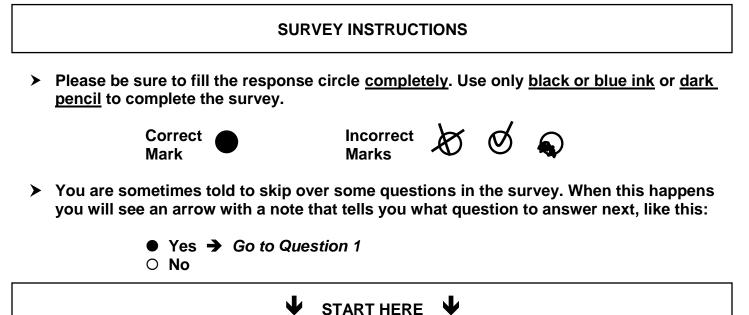




Your privacy is protected. All information that would let someone identify you or your family will be kept private. The research staff will not share your personal information with anyone without your OK.

You may choose to answer this survey or not. If you choose not to, this will not affect the benefits your child gets. You may notice a number on the cover of this survey. This number is ONLY used to let us know if you returned the survey so we don't have to send you reminders.

If you want to know more about this study, please call 1-888-506-5136 (or, for the hearing-impaired, call 1-888-631-2097).



Please answer the questions for the child listed on the envelope. Please do not answer for any other children.

1. Our records show that your child is now in the Oregon Health Plan. Is that right?

○ Yes → Go to Question 3
○ No

2. What is the name of your child's health plan? (Please print)

YOUR CHILD'S HEALTH CARE IN THE LAST 6 MONTHS

These questions ask about your child's health care. Do <u>not</u> include care your child got when he or she stayed overnight in a hospital. Do <u>not</u> include the times your child went for dental care visits.

- 3. In the last 6 months, did your child have an illness, injury, or condition that <u>needed care right away</u> in a clinic, emergency room, or doctor's office?
 - O Yes
 - No → Go to Question 5
- 4. In the last 6 months, when your child <u>needed care right away</u>, how often did your child get care as soon as he or she needed?
 - O Never
 - O Sometimes
 - O Usually
 - O Always
- 5. In the last 6 months, did you make any appointments for a <u>check-up or</u> <u>routine care</u> for your child at a doctor's office or clinic?
 - O Yes
 - No → Go to Question 7
- 6. In the last 6 months, when you made an appointment for a <u>check-up or</u> <u>routine care</u> for your child at a doctor's office or clinic, how often did you get an appointment as soon as your child needed?
 - O Never
 - O Sometimes
 - O Usually
 - O Always

- 7. In the last 6 months, <u>not</u> counting the times your child went to an emergency room, how many times did he or she go to a doctor's office or clinic to get health care?
 - None → Go to Question 16
 - O 1 time
 - 02
 - 03
 - 04
 - O 5 to 9
 - O 10 or more times
- 8. In the last 6 months, did you and your child's doctor or other health provider talk about specific things you could do to prevent illness in your child?
 - O Yes
 - O No
- 9. In the last 6 months, how often did you have your questions answered by your child's doctor or other health providers?
 - O Never
 - O Sometimes
 - O Usually
 - O Always
- 10. In the last 6 months, did you and your child's doctor or other health provider talk about starting or stopping a prescription medicine for your child?
 - O Yes
 - No → Go to Question 14
- 11. Did you and a doctor or other health provider talk about the reasons you might want your child to take a medicine?
 - O Yes
 - O No

- 12. Did you and a doctor or other health provider talk about the reasons you might <u>not</u> want your child to take a medicine?
 - O Yes
 - O No
- 13. When you talked about your child starting or stopping a prescription medicine, did a doctor or other health provider ask you what you thought was best for your child?
 - O Yes
 - O No
- 14. Using any number from 0 to 10, where 0 is the worst health care possible and 10 is the best health care possible, what number would you use to rate all your child's health care in the last 6 months?

0	0	0	0	0	0	0	0	0	0	0
0	1	2	3	4	5	6	7	8	9	10
Worst Health Best Health										alth
Са	re F	oss	ible			Car	e P	oss	ible	

- 15. In the last 6 months, how often was it easy to get the care, tests, or treatment your child needed?
 - O Never
 - O Sometimes
 - O Usually
 - O Always
- 16. Is your child now enrolled in any kind of school or daycare?
 - O Yes
 - No → Go to Question 19

- 17. In the last 6 months, did you need your child's doctor or other health provider to contact a school or daycare center about your child's health or health care?
 - O Yes
 - No → Go to Question 19
- 18. In the last 6 months, did you get the help you needed from your child's doctor or other health provider in contacting your child's school or daycare?
 - O Yes
 - O No

SPECIALIZED SERVICES

19. Special medical equipment or devices include a walker, wheelchair, nebulizer, feeding tubes, or oxygen equipment.

In the last 6 months, did you get or try to get any special medical equipment or devices for your child?

- O Yes
- No → Go to Question 22
- 20. In the last 6 months, how often was it easy to get special medical equipment or devices for your child?
 - O Never
 - O Sometimes
 - O Usually
 - O Always
- 21. Did anyone from your child's health plan, doctor's office, or clinic help you get special medical equipment or devices for your child?
 - O Yes
 - O No

- ♦
- 22. In the last 6 months, did you get or try to get special therapy such as physical, occupational, or speech therapy for your child?
 - O Yes
 O No → Go to Question 25
- 23. In the last 6 months, how often was it easy to get this therapy for your child?
 - O Never
 - O Sometimes
 - O Usually
 - O Always
- 24. Did anyone from your child's health plan, doctor's office, or clinic help you get this therapy for your child?
 - O Yes
 - O No
- 25. In the last 6 months, did you get or try to get treatment or counseling for your child for an emotional, developmental, or behavioral problem?
 - O Yes
 - No → Go to Question 28
- 26. In the last 6 months, how often was it easy to get this treatment or counseling for your child?
 - O Never
 - O Sometimes
 - O Usually
 - O Always
- 27. Did anyone from your child's health plan, doctor's office, or clinic help you get this treatment or counseling for your child?
 - O Yes
 - O No

- 28. In the last 6 months, did your child get care from more than one kind of health care provider or use more than one kind of health care service?
 - O Yes
 - No → Go to Question 30
- 29. In the last 6 months, did anyone from your child's health plan, doctor's office, or clinic help coordinate your child's care among these different providers or services?
 - O Yes
 - O No

YOUR CHILD'S PERSONAL DOCTOR

- 30. A personal doctor is the one your child would see if he or she needs a checkup, has a health problem or gets sick or hurt. Does your child have a personal doctor?
 - O Yes
 - No → Go to Question 45
- 31. In the last 6 months, how many times did your child visit his or her personal doctor for care?
 - None → Go to Question 41
 - O 1 time
 - 02
 - O 3
 - 04
 - O 5 to 9
 - O 10 or more times
- 31a. In the last 6 months, how often did you have a hard time speaking with or understanding your child's personal doctor because you spoke different languages?
 - O Never
 - O Sometimes
 - O UsuallyO Always

- •
- 32. In the last 6 months, how often did your child's personal doctor explain things about your child's health in a way that was easy to understand?
 - O Never
 - O Sometimes
 - O Usually
 - O Always
- 33. In the last 6 months, how often did your child's personal doctor listen carefully to you?
 - O Never
 - O Sometimes
 - O Usually
 - O Always
- 34. In the last 6 months, how often did your child's personal doctor show respect for what you had to say?
 - O Never
 - O Sometimes
 - O Usually
 - O Always
- 35. Is your child able to talk with doctors about his or her health care?
 - O Yes
 - No → Go to Question 37
- 36. In the last 6 months, how often did your child's personal doctor explain things in a way that was easy for <u>your</u> <u>child</u> to understand?
 - O Never
 - O Sometimes
 - O Usually
 - O Always

- 37. In the last 6 months, how often did your child's personal doctor spend enough time with your child?
 - O Never
 - O Sometimes
 - O Usually
 - O Always
- 38. In the last 6 months, did your child's personal doctor talk with you about how your child is feeling, growing, or behaving?
 - O Yes
 - O No
- 39. In the last 6 months, did your child get care from a doctor or other health provider besides his or her personal doctor?
 - O Yes
 - No → Go to Question 41
- 40. In the last 6 months, how often did your child's personal doctor seem informed and up-to-date about the care your child got from these doctors or other health providers?
 - O Never
 - O Sometimes
 - O Usually
 - O Always
- 41. Using any number from 0 to 10, where 0 is the worst personal doctor possible and 10 is the best personal doctor possible, what number would you use to rate your child's personal doctor?

0	0	0	0	0	0	0	0	0	0	0	
0	1	2	3	4	5	6	7	8	9	10	
Worst Personal						Best Personal					
Doctor Possible						D	octo	or P	oss	ible	

- 42. Does your child have any medical, behavioral, or other health conditions that have lasted for more than <u>3</u> months?
 - O Yes

○ No → Go to Question 45

- 43. Does your child's personal doctor understand how these medical, behavioral, or other health conditions affect your child's day-to-day life?
 - O Yes
 - O No
- 44. Does your child's personal doctor understand how your child's medical, behavioral, or other health conditions affect your <u>family's</u> day-to-day life?
 - O Yes
 - O No

GETTING HEALTH CARE FROM SPECIALISTS

When you answer the next questions, do <u>not</u> include dental visits or care your child got when he or she stayed overnight in a hospital.

45. Specialists are doctors like surgeons, heart doctors, allergy doctors, skin doctors, and other doctors who specialize in one area of health care.

> In the last 6 months, did you make any appointments for your child to see a specialist?

- O Yes
- No → Go to Question 49

- 46. In the last 6 months, how often did you get an appointment for your child to see a specialist as soon as you needed?
 - O Never
 - O Sometimes
 - O Usually
 - O Always
- 47. How many specialists has your child seen in the last 6 months?
 - None → Go to Question 49
 - O 1 specialist
 - 02
 - 03
 - 04
 - O 5 or more specialists
- 48. We want to know your rating of the specialist your child saw most often in the last 6 months. Using any number from 0 to 10, where 0 is the worst specialist possible and 10 is the best specialist possible, what number would you use to rate that specialist?

0	0	0	Ο	Ο	0	0	0	0	Ο	0
0	1	2	3	4	5	6	7	8	9	10
Worst Specialist							Best	t Sp	ecia	alist
Possible								P	ossi	ible

YOUR CHILD'S HEALTH PLAN

The next questions ask about your experience with your child's health plan.

- 49. In the last 6 months, did you get information or help from customer service at your child's health plan?
 - O Yes
 - No → Go to Question 52

- 50. In the last 6 months, how often did customer service at your child's health plan give you the information or help you needed?
 - O Never
 - O Sometimes
 - O Usually
 - O Always
- 51. In the last 6 months, how often did customer service staff at your child's health plan treat you with courtesy and respect?
 - O Never
 - O Sometimes
 - O Usually
 - O Always
- 52. In the last 6 months, did your child's health plan give you any forms to fill out?
 - O Yes
 - No → Go to Question 54
- 53. In the last 6 months, how often were the forms from your child's health plan easy to fill out?
 - O Never
 - O Sometimes
 - O Usually
 - O Always
- 54. Using any number from 0 to 10, where 0 is the worst health plan possible and 10 is the best health plan possible, what number would you use to rate your child's health plan?

0	0	0	0	0	0	0	0	0	0	0
0	1	2	3	4	5	6	7	8	9	10
Worst Health Best Healt									alth	
Pla	an P	oss	ible				Pla	n P	oss	ible

PRESCRIPTION MEDICINES

- 55. In the last 6 months, did you get or refill any prescription medicines for your child?
 - O Yes
 - No → Go to Question 57a
- 56. In the last 6 months, how often was it easy to get prescription medicines for your child through his or her health plan?
 - O Never
 - O Sometimes
 - O Usually
 - O Always
- 57. Did anyone from your child's health plan, doctor's office, or clinic help you get your child's prescription medicines?
 - O Yes
 - O No

ACCESS TO DENTAL CARE

- 57a. A regular dentist is one your child would go to for check-ups and cleanings or when he or she has a cavity or tooth pain. Does your child have a regular dentist?
 - O Yes
 - O No
- 57b. In the last 6 months, did your child go to a dentist's office or clinic for care?
 - O Yes
 - No → Go to Question 57d

- \blacklozenge
- 57c. In the last 6 months, how often did the dentists or dental staff explain what they were doing while treating your child?
 - O Never
 - O Sometimes
 - O Usually
 - O Always
- 57d. In the last 6 months, if your child needed to see a dentist right away because of a <u>dental emergency</u>, how often did he or she get to see a dentist as soon as you wanted?
 - O Never
 - O Sometimes
 - O Usually
 - O Always
 - O My child did not have a dental emergency in the last 6 months
- 57e. Using any number from 0 to 10, where 0 is extremely difficult and 10 is extremely easy, what number would you use to rate how easy it was for you to find a dentist for your child?

0	0	0	0	0	0	0	0	0	0	0
0	1	2	3	4	5	6	7	8	9	10
Extremely								Extremely		
Difficult								Easy		

ABOUT YOUR CHILD AND YOU

- 58. In general, how would you rate your child's overall health?
 - O Excellent
 - O Very good
 - O Good
 - O Fair
 - O Poor

- 59. In general, how would you rate your child's overall <u>mental or emotional</u> health?
 - O Excellent
 - O Very good
 - O Good
 - O Fair
 - O Poor
- 60. Does your child currently need or use medicine prescribed by a doctor (other than vitamins)?
 - O Yes
 - No → Go to Question 63
- 61. Is this because of any medical, behavioral, or other health condition?
 - O Yes
 - No → Go to Question 63
- 62. Is this a condition that has lasted or is expected to last for at least 12 months?
 - O Yes
 - O No
- 63. Does your child need or use more medical care, more mental health services, or more educational services than is usual for most children of the same age?
 - O Yes
 - No → Go to Question 66
- 64. Is this because of any medical, behavioral, or other health condition?
 - O Yes
 O No → Go to Question 66
- 65. Is this a condition that has lasted or is expected to last for at least 12 months?
 - O Yes O No

- 66. Is your child limited or prevented in any way in his or her ability to do the things most children of the same age can do?
 - O Yes
 - No → Go to Question 69
- 67. Is this because of any medical, behavioral, or other health condition?
 - O Yes
 - No → Go to Question 69
- 68. Is this a condition that has lasted or is expected to last for at least 12 months?
 - O Yes
 - O No
- 69. Does your child need or get special therapy such as physical, occupational, or speech therapy?
 - O Yes
 O No → Go to Question 72
- 70. Is this because of any medical,
 - behavioral, or other health condition?
 - O Yes
 - No → Go to Question 72
- 71. Is this a condition that has lasted or is expected to last for at least 12 months?
 - O Yes
 - O No
- 72. Does your child have any kind of emotional, developmental, or behavioral problem for which he or she needs or gets treatment or counseling?
 - O Yes
 - No → Go to Question 74

- 73. Has this problem lasted or is it expected to last for at least 12 months?
 - O Yes
 - O No
- 74. What is your child's age?
 - O Less than 1 year old



- 75. Is your child male or female?
 - O Male
 - O Female
- 76. Is your child of Hispanic or Latino origin or descent?
 - O Yes, Hispanic or Latino
 - O No, Not Hispanic or Latino
- 77. What is your child's race? Mark one or more.
 - O White
 - O Black or African-American
 - O Asian
 - O Native Hawaiian or other Pacific Islander
 - O American Indian or Alaska Native
 - O Other (Please print)
- 78. What is your age?
 - O Under 18
 - O 18 to 24
 - O 25 to 34
 - O 35 to 44
 - O 45 to 54
 - O 55 to 64
 - O 65 to 74
 - O 75 or older

79. Are you male or female?

- O Male
- O Female

80. What is the highest grade or level of school that you have completed?

- O 8th grade or less
- O Some high school, but did not graduate
- O High school graduate or GED
- $\ensuremath{\bigcirc}$ Some college or 2-year degree
- O 4-year college graduate
- O More than 4-year college degree

81. How are you related to the child?

- O Mother or father
- O Grandparent
- O Aunt or uncle
- O Older brother or sister
- O Other relative
- O Legal guardian
- O Someone else

82. Did someone help you complete this survey?

- Yes → Go to Question 83
- No → Go to Question 83a

83. How did that person help you? Mark one or more.

- O Read the questions to me
- O Wrote down the answers I gave
- O Answered the questions for me
- O Translated the questions into my language
- O Helped in some other way (Please print)

KINDERGARTEN READINESS

- 83a. Is your child between the ages of 3 and 5 years old?
 - Yes → Go to Question 83b
 - No → Thank you. Please return the completed survey in the postage-paid envelope.
- 83b. When he or she is paying attention, how often can this child follow instructions to complete a simple task?
 - O All of the time
 - O Most of the time
 - O Some of the time
 - O None of the time

83c. How often does this child play well with others?

- O All of the time
- O Most of the time
- O Some of the time
- O None of the time

83d. How often can this child calm down when excited or all wound up?

- O All of the time
- O Most of the time
- O Some of the time
- O None of the time
- 83e. How often does this child lose control of his or her temper when things do not go his or her way?
 - O All of the time
 - O Most of the time
 - O Some of the time
 - O None of the time

- 83f. In the past 6 months, were you ever asked to keep your child home from any child care or preschool because of their behavior (things like hitting, kicking, biting, tantrums or disobeying)?
 - O This child did not attend childcare or preschool
 - O No
 - O Yes, I was told to pick up my child early on 1 or more days
 - O Yes, I had to keep my child home for 1 full day or more
 - O Yes permanently, I was told my child could no longer attend this childcare center or preschool

THANK YOU

Thanks again for taking the time to complete this survey! Your answers are greatly appreciated.

When you are done, please use the enclosed prepaid envelope to mail the survey to:

DataStat, 3975 Research Park Drive, Ann Arbor, MI 48108

